



QUALITY BUILT SINCE 1951



features the following benefits:

**QUALITY:** 

Strongest greenhouse available that will last

a lifetime

Extra wide roof vents and lockable storm door

for maximum ventilation

 ${\bf Extra\ high\ sidewalls\ perfect\ for\ tall\ plants\ and}$ 

shelving

Weather resistant and energy efficient saves

on heating costs

**SELECTION:** 

Beautiful designs available in any size and any

olour

Mix and match glazing to suit your climate Easily upgrade your structure for high winds

and heavy snow

SERVICE:

DVD, written instructions and our toll free

echnical support line

WARRANTY:

The best in the business because we stand

behind it



Meet the Sungarden and the Legacy - our two BEST VALUE greenhouses.



# Sungarden 8'x8' now only \$2995.



- Strongest 8x8 greenhouse available on the market today
- Heavy duty aluminum frame spaced every 2' for maximum versatility and strength
- 75% more growing space than typical 6'x8's
- Taller 5' 6" sidewalls, ideal for hanging baskets
- 50% more energy efficient than single pane glass and poly film greenhouses
- Extension kit available to increase size at a later date
- Door Drop Kit available for purchase
- In stock quick delivery!
- Green or brown frame Sungarden only \$2995



## Legacy 8'x8' now only \$3195.



- Contemporary Rideau brown frame color
- Weather resistant and energy efficient saves on heating costs
- Unbreakable twinwall polycarbonate roof glazing and beautiful tempered glass sidewalls
- Retains heat and diffuses light to **protect plants** from burning
- Extra width to accommodate larger benches
- Extra wide roof vent opens automatically
- Adjustable screened glass door for extra ventilation
- Door Drop Kit available for purchase
- In stock quick delivery!



# Our Featured Models can **SAVE YOU UP TO 20%** off our regular price.

It's true! These are our most popular greenhouses for over 63 years. We build in volume and pass along the savings to you! Didn't find what you're looking for? Any size, any style - call us!





### Pacific Series Twinwall Polycarbonate 8'x12'\* and 12'x16'

The working gardener's greenhouse!

8'x12' SIZING: ...... 8' 3 1/4" x 12' 5 3/4" x 7' 7 5/8"

12' x 16' SIZING: ... 12' 4 1/4" x 16' 6 3/4" x 8' 6 1/8"

FRAME COLOR ~ WHITE, GREEN or BROWN ......\$8,147

See page 7 for more sizes and information.



### Pacific Series Twinwall 16'x20'

Room for 60 feet of benches - a grower's dream! Double storm doors included and now available in straight eave design too!

16'x20' SIZING:....16' 5<sup>1</sup>/<sub>4</sub>" x 20' 7<sup>3</sup>/<sub>4</sub>" x 9' 4<sup>5</sup>/<sub>8</sub>"

See page 7 for more sizes and information.



### Traditional Series Polycarbonate Fivewall 8'x12'\*, 12x20, and 20x40

Most energy efficient greenhouse on the market today.

8'x12' SIZING: ..... 8' 7<sup>1</sup>/<sub>2</sub>" x 12' 8<sup>1</sup>/<sub>2</sub>" x 7' 8<sup>1</sup>/<sub>4</sub>"

FRAME COLOR ~ WHITE, GREEN or BROWN ......\$7,658

12'x20' SIZING.....12' 8 1/2" x 20' 10 1/2" x 8' 6 3/4"

FRAME COLOR ~ WHITE, GREEN or BROWN ......\$15,961

20'x40' SIZING....20' 10 1/2" x 41' 3 1/2" x 10' 3 3/4"

FRAME COLOR ~ WHITE, GREEN or BROWN ......\$37,219

See page 9 for more sizes, information and pictures.



We build the strongest greenhouses on the market today. With up

to 20% savings on our featured models, they're the most attractive too.

BEST VALUE



### Traditional Series Single Glass 8'x12'\* and 12'x16'

Most popular model for over 60 years!

8'x12' SIZING: ...... 8' 7'/2" x 12' 8'/2" x 7' 8'/4"

FRAME COLOR ~ WHITE, GREEN or BROWN ......\$5,407

12' x 16' SIZING: ... 12' 8'/2" x 16' 9'/2" x 8' 6<sup>3</sup>/4"

FRAME COLOR ~ WHITE, GREEN or BROWN ......\$9,419

See page 8 for more sizes and information.



### Cottage Series Single Glass 8'x12'\* and 12'x16'

Roof slope matches modern homes for a seamless look.

8'x12' SIZING: ...... 8' 7 1/2" x 12' 8 1/2" x 8' 11 3/16"

FRAME COLOR ~ WHITE, GREEN or BROWN ...... \$5,955

12' x 16' SIZING: ... 12' 8 1/2" x 16' 9 1/2" x 10' 4 1/2"

FRAME COLOR ~ WHITE, GREEN or BROWN ..... \$10,060

See page 10 for more sizes and information.




### Cape Cod Series Single Glass 8'x12' and 12'x16'\*

High style greenhouse featured in several national magazines!


See page 12 for more sizes and information.

\*pictured



"We have been in construction for 28 years and have dealt with pre-assembled buildings before, but the precision and accuracy that your greenhouse assembled was by far superior to anything we have ever dealt with."

- V. A.



#### **CROSS COUNTRY GREENHOUSES**

### **Pacific Glass**

- Strongest greenhouse available will last a lifetime.
- Incorporates tempered curved glass in our Pacific series ensuring a long lasting, authentic look when compared to plastic.
- Single glass, double glass and tinting options are available for your greenhouse including high performance low E glass.
- The double glass greenhouse is automatically upgraded to our superior frame system incorporating a storefront door and a clean finish without exposed screws.

#### » SAMPLE GREENHOUSE SIZES

WIDTH x LENGTH x HEIGHT	WHITE, GREEN or BROWN	
SINGLE GLASS		
6' 2 <sup>3</sup> / <sub>4</sub> " x 8' 4" x 7' 2 <sup>1</sup> / <sub>4</sub> "	\$5,712	
8' 3 <sup>1</sup> / <sub>4</sub> " x 12' 5" x 7' 7 <sup>5</sup> / <sub>8</sub> "	\$8,043	
10′ 3³/4″ x 12′ 5″ x 8′ <sup>7</sup> /8″	\$8,383	
12' 4 <sup>1</sup> / <sub>4</sub> " x 16' 6" x 8' 6 <sup>1</sup> / <sub>8</sub> "	\$11,806	
12' 4 <sup>1</sup> / <sub>4</sub> " x 20' 7" x 8' 6 <sup>1</sup> / <sub>8</sub> "	\$13,483	
16′ 5½″ x 20′ 7″ x 9′ 45/8″	\$16,887	
20' 6 <sup>1</sup> / <sub>4</sub> " x 20' 7" x 10' 3 <sup>1</sup> / <sub>8</sub> "	\$22,670	
DOUBLE GLASS		
6' 4 <sup>1</sup> / <sub>4</sub> " x 8' 6 <sup>1</sup> / <sub>8</sub> " x 7' 6 <sup>1</sup> / <sub>8</sub> "	\$14,483	
8' 4 <sup>3</sup> / <sub>4</sub> " x 12' 7 <sup>1</sup> / <sub>8</sub> " x 7' 11 <sup>1</sup> / <sub>2</sub> "	\$19,327	
10′ 5 <sup>1</sup> / <sub>4</sub> ″ x 12′ 7 <sup>1</sup> / <sub>8</sub> ″ x 8′ 4 <sup>3</sup> / <sub>4</sub> ″	\$21,459	
12' 5 <sup>3</sup> / <sub>4</sub> " x 16' 8 <sup>1</sup> / <sub>8</sub> " x 8' 10"	\$31,117	
12' 5 <sup>3</sup> / <sub>4</sub> " x 20' 9 <sup>1</sup> / <sub>8</sub> " x 8' 10"	\$34,867	
16′ 6³/4″ x 20′ 9¹/8″ x 9′ 8¹/2″	\$39,870	
20' 7 <sup>3</sup> / <sub>4</sub> " x 20' 9 <sup>1</sup> / <sub>8</sub> " x 10' 7"	\$46,247	

Didn't find what you're looking for? We can build any size - call us!

## Did you know?

» Did you know our greenhouses are rated up to 80mph (128km) for wind and 30 psf for snow? We can upgrade even higher - ask us how!



# Be prepared for changes in weather.

Our greenhouses are rated for 80 mile/150 km per hour winds and 30 pounds per sq. ft. for snow. The greenhouse can be easily upgraded to meet the wind and snow loads in your area.





### CROSS COUNTRY GREENHOUSES

### **Pacific Polycarbonate**

- Our Pacific twinwall polycarbonate greenhouse is our most popular model with gardeners requiring a working greenhouse or for those in colder climates.
- The architectural grade polycarbonate is manufactured to prevent yellowing and carries a non-prorated warranty against degradation and damage due to weather.
- Virtually unbreakable, twinwall is designed to withstand the heaviest snow loads and highest winds.

### » SAMPLE GREENHOUSE SIZES

WHITE, GREEN or BROWN	WIDTH x LENGTH x HEIGHT
\$4,112	6' 2 <sup>3</sup> / <sub>4</sub> " x 8' 4 <sup>3</sup> / <sub>4</sub> " x 7' 2 <sup>1</sup> / <sub>4</sub> "
\$4,386	8' 3 <sup>1</sup> / <sub>4</sub> " x 10' 5 <sup>1</sup> / <sub>4</sub> " x 7' 7 <sup>5</sup> / <sub>8</sub> "
\$4,542	8′ 3¹/4″ x 12′ 5³/4″ x 7′ 7⁵/8″
\$6,241	10′ 3³/4″ x 12′ 5³/4″ x 8′ <sup>7</sup> /8″
\$8,147	12' 4 <sup>1</sup> / <sub>4</sub> " x 16' 6 <sup>3</sup> / <sub>4</sub> " x 8' 6 <sup>1</sup> / <sub>8</sub> "
\$10,371	12' 4 <sup>1</sup> / <sub>4</sub> " x 20' 7 <sup>3</sup> / <sub>4</sub> " x 8' 6 <sup>1</sup> / <sub>8</sub> "
\$11,846	16' 5 <sup>1</sup> / <sub>4</sub> " x 20' 7 <sup>3</sup> / <sub>4</sub> " x 9' 4 <sup>5</sup> / <sub>8</sub> "
\$17,771	20' 6 <sup>1</sup> / <sub>4</sub> " x 20' 7 <sup>3</sup> / <sub>4</sub> " x 10' 3 <sup>1</sup> / <sub>8</sub> "

#### **BEST VALUE MODEL (See pg 4-5)**

### Pacific Polycarbonate

8'x12'	\$4,542
	\$8,147
	\$11,846







"We've recommended your products and made me feel like I'm part of the family!"

### CROSS COUNTRY GREENHOUSES Traditional Glass



- The Traditional model is our most popular greenhouse design that has been in production since the 1950's.
- Customers enjoy the exceptional value as it maximizes the most available floor space as well as minimizes heating costs due to the reduced volume and lower pitch of the roof.
- Mix and match glazing to suit your climate!
- Single glass, double glass, tinting and other glass options are available for your greenhouse including high performance low E glass. Elegant storefront doors are included with all double glass greenhouses.

### » SAMPLE GREENHOUSE SIZES

WIDTH x LENGTH x HEIGHT SINGLE GLASS	WHITE, GREEN or BROWN
6' 7" x 8' 7 <sup>1</sup> / <sub>2</sub> " x 7' 3"	\$4,437
8' 7 <sup>1</sup> / <sub>2</sub> " x 10' 8 <sup>1</sup> / <sub>2</sub> " x 7' 8 <sup>1</sup> / <sub>4</sub> "	\$5,248
8' 7 <sup>1</sup> / <sub>2</sub> " x 12' 8 <sup>1</sup> / <sub>2</sub> " x 7' 8 <sup>1</sup> / <sub>4</sub> "	\$5,407
10′ 8″ x 12′ 8½″ x 8′ 1½″	\$6,824
12′ 8 <sup>1</sup> / <sub>2</sub> ″ x 16′ 9 <sup>1</sup> / <sub>2</sub> ″ x 8′ 6 <sup>3</sup> / <sub>4</sub> ″	\$9,419
12′ 8¹/2″ x 20′ 10¹/2″ x 8′ 6³/4″	\$11,351
16′ 9¹/2″ x 20′ 10¹/2″ x 9′ 5¹/4″	\$14,592
20' 10 <sup>1</sup> / <sub>2</sub> " x 20' 10 <sup>1</sup> / <sub>2</sub> " x 10' 3 <sup>3</sup> / <sub>4</sub> "	\$19,789
DOUBLE GLASS	
6' 7" x 8' 7 <sup>1</sup> / <sub>2</sub> " x 7' 3"	\$11,999
8' 7 <sup>1</sup> / <sub>2</sub> " x 10' 8" x 7' 8 <sup>1</sup> / <sub>4</sub> "	\$15,092
8' 7 <sup>1</sup> / <sub>2</sub> " x 12' 8 <sup>1</sup> / <sub>2</sub> " x 7' 8 <sup>1</sup> / <sub>4</sub> "	\$15,793
10′ 8″ x 12′ 8½″ x 8′ 1½″	\$17,428
12' 8 <sup>1</sup> / <sub>2</sub> " x 16' 9 <sup>1</sup> / <sub>2</sub> " x 8' 6 <sup>3</sup> / <sub>4</sub> "	\$24,108
12′ 8 <sup>1</sup> / <sub>2</sub> ″ x 20′ 10 <sup>1</sup> / <sub>2</sub> ″ x 8′ 6 <sup>3</sup> / <sub>4</sub> ″	\$27,087
16′ 9¹/2″ x 20′ 10¹/2″ x 9′ 5 ¹/4″	\$31,751
20' 10 <sup>1</sup> / <sub>2</sub> " x 20' 10 <sup>1</sup> / <sub>2</sub> " x 10' 3 <sup>3</sup> / <sub>4</sub> "	\$37,578

Didn't find what you're looking for? We can build any size - call us!

### BEST VALUE MODEL (See pg 4-5)

Traditional Single Glass

8'x12'.....\$5,407 12'x16'.....\$9,419



### **CROSS COUNTRY GREENHOUSES**

### **Traditional Polycarbonate**

- Twinwall polycarbonate greenhouse is great for gardeners who live in a cold climate and wish to have a functional greenhouse year round.
- Virtually unbreakable, twinwall is designed to withstand the heaviest snow loads and highest winds.
- Fivewall polycarbonate is the most energy efficient glazing on the market today that provides enough light transmission for productive growing and is ideal for colder climates, specialty plants or those who wish to reduce overall heating costs.

#### » SAMPLE GREENHOUSE SIZES

WIDTH x LENGTH x HEIGHT TWINWALL	WHITE, GREEN or BROWN
6′ 7″ x 8′ 7½″ x 7′ 3″	\$4,113
8' 7 <sup>1</sup> / <sub>2</sub> " x 10' 8" x 7' 8 <sup>1</sup> / <sub>4</sub> "	\$5,138
8' 7 <sup>1</sup> / <sub>2</sub> " x 12' 8 <sup>1</sup> / <sub>2</sub> " x 7' 8 <sup>1</sup> / <sub>4</sub> "	\$5,367
10′ 8″ x 12′ 8½″ x 8′ 1½″	\$6,241
12' 8 <sup>1</sup> / <sub>2</sub> " x 16' 9 <sup>1</sup> / <sub>2</sub> " x 8' 6 <sup>3</sup> / <sub>4</sub> "	\$9,308
12′ 8¹/2″ x 20′ 10¹/2″ x 8′ 6³/4″	\$10,374
16′ 9¹/2″ x 20′ 10¹/2″ x 9′ 5¹/4″	\$12,711
20' 10 <sup>1</sup> / <sub>2</sub> " x 20' 10 <sup>1</sup> / <sub>2</sub> " x 10' 3 <sup>3</sup> / <sub>4</sub> "	\$17,771
FIVEWALL	
6′ 7″ x 8′ 7½″ x 7′ 3″	\$7,228
8' 7 <sup>1</sup> / <sub>2</sub> " x 10' 8" x 7' 8 <sup>1</sup> / <sub>4</sub> "	\$8,216
8′ 7¹/2″ x 12′ 8¹/2″ x 7′ 8¹/4″	\$7,658
10′ 8″ x 12′ 8½″ x 8′½″	\$9,289
12' 8 <sup>1</sup> / <sub>2</sub> " x 16' 9 <sup>1</sup> / <sub>2</sub> " x 8' 6 <sup>3</sup> / <sub>4</sub> "	\$14,173
12' 8 <sup>1</sup> / <sub>2</sub> " x 20' 10 <sup>1</sup> / <sub>2</sub> " x 8' 6 <sup>3</sup> / <sub>4</sub> "	\$15,961
16′ 9½″ x 20′ 10½″ x 9′ 5¼″	\$18,914
20' 10 <sup>1</sup> / <sub>2</sub> " x 20' 10 <sup>1</sup> / <sub>2</sub> " x 10' 3 <sup>3</sup> / <sub>4</sub> "	\$21,982

Didn't find what you're looking for? We can build any size - call us!

### BEST VALUE MODEL (See pg 4-5)

### Traditional Polycarbonate

	-
8'x12'	\$7,658
	\$15,961
20'x40'	\$37,219




# Are you curious about polycarbonate?

Our polycarbonate glazing is unbreakable and UV protected to prevent yellowing from the sun. It offers built in shading, is 50% more efficient than single glass and is virtually maintenance free.







"Your product is the most outstanding quality materials I have purchased in the last twenty years. The instructions easy to follow. We actually had fun doing it! Thanks so much."

- Roger Camp



## CROSS COUNTRY GREENHOUSES Cottage Glass



- The Cottage model is our newest straight eave series hobby greenhouse kit. This well designed look matches many common roof styles and architectural design of modern homes and buildings.
- Designed to accommodate additional hanging baskets and taller plants, this straight eave greenhouse kit makes a beautiful statement in your yard.
- Extra wide roof vents and lockable storm door for maximum ventilation.
- Weather resistant and energy efficient saves on heating costs - we even incorporate weather stripping on doors and vents!

#### » SAMPLE GREENHOUSE SIZES

WIDTH x LENGTH x HEIGHT SINGLE GLASS	WHITE, GREEN or BROWN
6′ 7″ x 8′ 7¹/2″ x 8′ 2¹/2″	\$4,744
8' 7 <sup>1</sup> / <sub>2</sub> " x 10' 8" x 8' 11 <sup>3</sup> / <sub>16</sub> "	\$5,798
8' 7 <sup>1</sup> / <sub>2</sub> " x 12' 8 <sup>1</sup> / <sub>2</sub> " x 8' 11 <sup>3</sup> / <sub>16</sub> "	\$5,955
10′ 8″ x 12′ 8½″ x 9′ 7½″	\$7,405
12′ 8½″ x 16′ 9½″ x 10′ 4½″	\$10,060
12′ 8½″ x 20′ 10½″ x 10′ 4½″	\$12,525
16' 9¹/2" x 20' 10¹/2" x 11' 9³/8"	\$15,606
20′ 10 ½" x 20′ 10½" x 13 3¼"	\$21,009
DOUBLE GLASS	
6' 7" x 8' 7 <sup>1</sup> / <sub>2</sub> " x 8' 2 <sup>1</sup> / <sub>2</sub> "	\$13,166
8' 7 <sup>1</sup> / <sub>2</sub> " x 10' 8" x 8' 11 <sup>3</sup> / <sub>16</sub> "	\$16,601
8' 7 <sup>1</sup> / <sub>2</sub> " x 12' 8 <sup>1</sup> / <sub>2</sub> " x 8' 11 <sup>3</sup> / <sub>16</sub> "	\$17,376
10′ 8″ x 12′ 8½″ x 9′ 7½″	\$19,243
12′ 8½″ x 16′ 9½″ x 10′ 4½″	\$26,894
12' 8 <sup>1</sup> / <sub>2</sub> " x 20' 10 <sup>1</sup> / <sub>2</sub> " x 10' 4 <sup>1</sup> / <sub>2</sub> "	\$30,255
16' 9 <sup>1</sup> / <sub>2</sub> " x 20' 10 <sup>1</sup> / <sub>2</sub> " x 11' 9 <sup>7</sup> / <sub>8</sub> "	\$36,444
20′ 10 ½" x 20′ 10½" x 13′ 3¼"	\$43,352

Didn't find what you're looking for? We can build any size - call us!

### BEST VALUE MODEL (See pg 4-5)

### Cottage Glass

8'x12'.....\$5,955 12'x16'.....\$10,060



## Cottage Polycarbonate

- The Cottage twinwall or fivewall polycarbonate greenhouse is great for gardeners who live in cold climates and want a functional greenhouse year round.
- Twinwall polycarbonate diffuses light and provides 50% insulation compared to single glass.
- Fivewall polycarbonate offers 80% more insulation than twinwall polycarbonate and is virtually unbreakable.
- The glazing cleans easily with soapy water and soft cloth and is maintenance free.

#### » SAMPLE GREENHOUSE SIZES

WIDTH x LENGTH x HEIGHT TWINWALL	WHITE, GREEN or BROWN
6' 7" x 8' 7 <sup>1</sup> / <sub>2</sub> " x 8' 2 <sup>1</sup> / <sub>2</sub> "	\$4,744
8' 7 <sup>1</sup> / <sub>2</sub> " x 10' 8" x 8' 11 <sup>3</sup> / <sub>16</sub> "	\$6,382
8' 7 <sup>1</sup> / <sub>2</sub> " x 12' 8 <sup>1</sup> / <sub>2</sub> " x 8' 11 <sup>3</sup> / <sub>16</sub> "	\$6,646
10' 8" x 12' 8 <sup>1</sup> / <sub>2</sub> " x 9' 7 <sup>7</sup> / <sub>8</sub> "	\$7,454
12′ 8½″ x 16′ 9½″ x 10′ 4½″	\$11,432
12' 8 <sup>1</sup> / <sub>2</sub> " x 20' 10 <sup>1</sup> / <sub>2</sub> " x 10' 4 <sup>1</sup> / <sub>2</sub> "	\$12,583
16' 9 <sup>1</sup> / <sub>2</sub> " x 20' 10 <sup>1</sup> / <sub>2</sub> " x 11' 9 <sup>7</sup> / <sub>8</sub> "	\$15,677
20′ 10 ½" x 20′ 10½" x 13′ 3½"	\$21,056
FIVEWALL	
6' 7" x 8' 7 <sup>1</sup> / <sub>2</sub> " x 8' 2 <sup>1</sup> / <sub>2</sub> "	\$7,710
8' 7 <sup>1</sup> / <sub>2</sub> " x 10' 8" x 8' 11 <sup>3</sup> / <sub>16</sub> "	\$8,832
8' 7 <sup>1</sup> / <sub>2</sub> " x 12' 8 <sup>1</sup> / <sub>2</sub> " x 8' 11 <sup>3</sup> / <sub>16</sub> "	\$9,289
10' 8" x 12' 8 <sup>1</sup> / <sub>2</sub> " x 9' 7 <sup>7</sup> / <sub>8</sub> "	\$9,982
12′ 8¹/2″ x 16′ 9¹/2″ x 10′ 4¹/2″	\$14,899
12' 8 <sup>1</sup> / <sub>2</sub> " x 20' 10 <sup>1</sup> / <sub>2</sub> " x 10' 4 <sup>1</sup> / <sub>2</sub> "	\$16,992
16′ 9½″ x 20′ 10½″ x 11′ 9¾″	\$20,600
20' 10 <sup>1</sup> / <sub>2</sub> " x 20' 10 <sup>1</sup> / <sub>2</sub> " x 13' 3 <sup>1</sup> / <sub>4</sub> "	\$23,655

Didn't find what you're looking for? We can build any size - call us!

## Did you know?

» You can mix and match glass and polycarbonate? Any combination is possible!

# Do you love the look of glass?

The benefit of glass extends past its beauty. Control light transmission and maximize your daylight hours. Mix and match glazing to optimize your controlled growing environment!









"Very happy. I have a five foot banana plant growing. The greenhouse is great. Looking forward to starting spring work in there. I recommend the product to all who I see."

- G. Lloyd

### Cape Cod Glass

- The sophisticated style of a Cape Cod hobby greenhouse adds refinement to any landscape setting.
   Featured in many national magazines, the Cape Cod offers the steepest roof slope and a New England architectural look and feel. Are you looking for more ridge height? The Cape Cod design accommodates many hanging baskets and young trees.
- All glass is tempered safety glass which is durable and long lasting. The greenhouse is built with a proprietary overlap system should a pane ever be broken, it is simple and inexpensive to replace.
- Double glass provides the tranquility of a living and growing space. Many people integrate seating areas, water features and hot tubs into this design. Check out our website inspiration gallery for some great ideas!

#### » SAMPLE GREENHOUSE SIZES

WIDTH x LENGTH x HEIGHT SINGLE GLASS	WHITE, GREEN or BROWN
6′ 7″ x 8′ 7½″ x 9′ 2″	\$5,194
8' 7 <sup>1</sup> / <sub>2</sub> " x 12' 8 <sup>1</sup> / <sub>2</sub> " x 10' 2 <sup>1</sup> / <sub>8</sub> "	\$6,572
10′ 8″ x 12′ 8¹/₂″ x 11′ 2³/8″	\$8,187
12' 8 <sup>1</sup> / <sub>2</sub> " x 16' 9 <sup>1</sup> / <sub>2</sub> " x 12' 2 <sup>1</sup> / <sub>2</sub> "	\$11,284
12' 8'/2" x 20' 10'/2" x 12' 2'/2"	\$13,873
16' 9 <sup>1</sup> / <sub>2</sub> " x 20' 10 <sup>1</sup> / <sub>2</sub> " x 14' 2 <sup>3</sup> / <sub>4</sub> "	\$18,653
20′ 10 <sup>1</sup> / <sub>2</sub> ″ x 20′ 10 <sup>1</sup> / <sub>2</sub> ″ x 16′ 3″	\$23,058
DOUBLE GLASS	
6′ 7″ x 8′ 7¹/₂″ x 9′ 2″	\$14,137
8′ 7½″ x 12′ 8½″ x 10′ 2⅓″	\$18,696
10' 8" x 12' 8 <sup>1</sup> / <sub>2</sub> " x 11' 2 <sup>3</sup> / <sub>8</sub> "	\$20,764
12' 8'/2" x 16' 9'/2" x 12' 2'/2"	\$28,894
12' 8 <sup>1</sup> / <sub>2</sub> " x 20' 10 <sup>1</sup> / <sub>2</sub> " x 12' 2 <sup>1</sup> / <sub>2</sub> "	\$32,463
16' 9 <sup>1</sup> / <sub>2</sub> " x 20' 10 <sup>1</sup> / <sub>2</sub> " x 14' 2 <sup>3</sup> / <sub>4</sub> "	\$39,394
20' 10 <sup>1</sup> / <sub>2</sub> " x 20' 10 <sup>1</sup> / <sub>2</sub> " x 16' 3"	\$47,042

Didn't find what you're looking for? We can build any size - call us!

BEST VALUE MODEL (See pg 4-5)

Cape Cod Glass

8'x12'.....\$6,572 12'x16'.....\$11,284



### CROSS COUNTRY GREENHOUSES Cape Cod Polycarbonate

- CROSS\*COUNTRY GREENHOUSES QUALITY BUILT SINCE 1951
- Fivewall polycarbonate is the most energy efficient glazing on the market today that provides enough light transmission for productive growing.
- The steep pitch is perfect for those with heavy snowfall as the snow simply slides off the roof!
- Option of removing one gable wall to attach to an existing house or building provides the benefit of homeattached style greenhouse kits.

#### » SAMPLE GREENHOUSE SIZES

WIDTH x LENGTH x HEIGHT TWINWALL	WHITE, GREEN or BROWN
6′ 7″ x 8′ 7½″ x 9′ 2″	\$5,194
8' 7 <sup>1</sup> / <sub>2</sub> " x 12' 8 <sup>1</sup> / <sub>2</sub> " x 10' 2 <sup>1</sup> / <sub>8</sub> "	\$7,251
10′ 8″ x 12′ 8¹/₂″ x 11′ 2³/8″	\$8,235
12′ 8 <sup>1</sup> / <sub>2</sub> ″ x 16′ 9 <sup>1</sup> / <sub>2</sub> ″ x 12′ 2 <sup>1</sup> / <sub>2</sub> ″	\$12,627
12′ 8¹/2″ x 20′ 10¹/2″ x 12′ 2¹/2″	\$13,931
16′ 9¹/2″ x 20′ 10¹/2″ x 14′ 2³/4″	\$18,724
20' 10 <sup>1</sup> / <sub>2</sub> " x 20' 10 <sup>1</sup> / <sub>2</sub> " x 16' 3"	\$23,104
FIVEWALL	
6′ 7″ x 8′ 7½″ x 9′ 2″	\$8,443
8' 7 <sup>1</sup> / <sub>2</sub> " x 12' 8 <sup>1</sup> / <sub>2</sub> " x 10' 2 <sup>1</sup> / <sub>8</sub> "	\$10,424
10′ 8″ x 12′ 8¹/₂″ x 11′ 2³/8″	\$11,212
12′ 8 <sup>1</sup> / <sub>2</sub> ″ x 16′ 9 <sup>1</sup> / <sub>2</sub> ″ x 12′ 2 <sup>1</sup> / <sub>2</sub> ″	\$17,002
12' 8 <sup>1</sup> / <sub>2</sub> " x 20' 10 <sup>1</sup> / <sub>2</sub> " x 12' 2 <sup>1</sup> / <sub>2</sub> "	\$19,137
16' 9 <sup>1</sup> / <sub>2</sub> " x 20' 10 <sup>1</sup> / <sub>2</sub> " x 14' 2 <sup>3</sup> / <sub>4</sub> "	\$22,787
20′ 10 <sup>1</sup> / <sub>2</sub> ″ x 20′ 10 <sup>1</sup> / <sub>2</sub> ″ x 16′ 3″	\$26,555

Didn't find what you're looking for? We can build any size - call us!

# Did you know?


» Fivewall Polycarbonate is the most energy efficient greenhouse covering on the market today?

# Join thousands of other gardeners...

...and grow fruits and vegetables year round. Ask us about the most affordable heating options for your hardiness zone!







"Wonderful - can't wait for the arrival of spring."
- Kiyoko Uramatsu



#### **CROSS COUNTRY GREENHOUSES**

### **Pacific Home-Attached Glass**

- Incorporates genuine curved glass compared to plastic curved greenhouses in competing models.
- Single glass, double glass and tinting options are available for your greenhouse including high performance low E glass.
- The double glass greenhouse is automatically upgraded to our superior frame system that incorporates a storefront door and a clean finish without exposed screws. It is a beautiful room that will long add value to your home and provide amazing insulation.

#### » SAMPLE GREENHOUSE SIZES

WIDTH x LENGTH x HEIGHT SINGLE GLASS	WHITE, GREEN or BROWN
6′ 2 <sup>7</sup> / <sub>8</sub> ″ x 12′ 5″ x 8′ 6¹/ <sub>8</sub> ″	\$6,217
8′ 3³/8″ x 12′ 5″ x 9′ 4⁵/8″	\$7,036
10' 3 <sup>7</sup> / <sub>8</sub> " x 12' 5" x 10' 3 <sup>1</sup> / <sub>8</sub> " 12' 4 <sup>3</sup> / <sub>8</sub> " x 20' 7" x 11' 1 <sup>5</sup> / <sub>8</sub> "	\$8,037
	\$15,017
DOUBLE GLASS	
6' 3 <sup>11</sup> / <sub>16</sub> " x 12' 7 <sup>1</sup> / <sub>8</sub> " x 8' 10 <sup>1</sup> / <sub>4</sub> "	\$16,118
8' 4 <sup>7</sup> / <sub>16</sub> " x 12' 7 <sup>1</sup> / <sub>8</sub> " x 9' 8 <sup>3</sup> / <sub>4</sub> "	\$19,174
10' 4"/16" x 12' 71/8" x 10' 71/4"	\$21,574
12' 5 <sup>7</sup> /16" x 20' 9 <sup>1</sup> /8" x 11' 5 <sup>3</sup> /4"	\$34,990

Didn't find what you're looking for? We can build any size - call us!

## Did you know?

- » We can add an accessories package and then make all the necessary cut outs and drill points for easy installation?
- » Our frames can be any color? We have a happy customer with a periwinkle greenhouse!
- You have your choice of door hinge left or right?
- you can request a door drop free of charge?

#### **CROSS COUNTRY GREENHOUSES**

## Pacific Home-Attached Polycarbonate

- Our Pacific twinwall polycarbonate greenhouse is our most popular model with gardeners requiring a working greenhouse or for those in colder climates.
- The twinwall polycarbonate diffuses light and provides built-in shading to prevent burning rays on plants as well as provide excellent heat retention in colder months.
- The architectural grade polycarbonate is manufactured to prevent yellowing and carries a non-prorated warranty against degradation and damage due to weather.
- Virtually unbreakable, twinwall is designed to withstand the heaviest snow loads and highest winds.

#### » SAMPLE GREENHOUSE SIZES

ROWN	WHITE, GREEN or BRO	WIDTH x LENGTH x HEIGHT TWINWALL CURVED EAVE HOME-ATTACHED
	\$4,742	6′ 2 <sup>7</sup> / <sub>8</sub> ″ x 12′ 5 <sup>3</sup> / <sub>4</sub> ″ x 8′ 6 <sup>1</sup> / <sub>8</sub> ″
	\$5,474	8' 3 <sup>3</sup> / <sub>8</sub> " x 12' 5 <sup>3</sup> / <sub>4</sub> " x 9' 4 <sup>5</sup> / <sub>8</sub> "
	\$6,665	10' 3 <sup>7</sup> /8" x 12' 5 <sup>3</sup> / <sub>4</sub> " x 10' 3 <sup>1</sup> / <sub>8</sub> "
	\$11,853	12' 4 <sup>3</sup> / <sub>8</sub> " x 20' 7 <sup>3</sup> / <sub>4</sub> " x 11' 1 <sup>5</sup> / <sub>8</sub> "
	\$5,474 \$6,665	8' 3 <sup>3</sup> / <sub>8</sub> " x 12' 5 <sup>3</sup> / <sub>4</sub> " x 9' 4 <sup>5</sup> / <sub>8</sub> " 10' 3 <sup>7</sup> / <sub>8</sub> " x 12' 5 <sup>3</sup> / <sub>4</sub> " x 10' 3 <sup>1</sup> / <sub>8</sub> "

Didn't find what you're looking for? We can build any size - call us!

# Increase your living space economically.

Our greenhouses can be attached to most buildings to provide convenient access to services and increase energy efficiency in your home. Ask us how!











"Had a very productive first summer. Greenhouse took no ill from Hurricane Igor!"

- Daniel Hewitt

### **CROSS COUNTRY GREENHOUSES Traditional Home-Attached Glass**

- The Traditional model is our most popular greenhouse design that has been in production since the 1950's.
- Customers enjoy the exceptional value as it maximizes the most available floor space as well as minimizes heating costs due to the reduced volume and lower pitch of the roof.
- Mix and match glazing to suit your climate!
- Single glass, double glass, tinting and other glass options are available for your greenhouse including high performance low E glass. Elegant storefront doors are included with all double glass greenhouses.

### » SAMPLE GREENHOUSE SIZES

WIDTH x LENGTH x HEIGHT SINGLE GLASS	WHITE, GREEN or BROWN
6′ 5″ x 12′ 8½″ x 8′ 7½″	\$5,176
8′ 5½″ x 12′ 8½″ x 9′ 55/8″	\$6,080
10' 6" x 12' 8 <sup>1</sup> / <sub>2</sub> " x 10' 4 <sup>1</sup> / <sub>8</sub> "	\$7,165
12' 6 <sup>1</sup> / <sub>2</sub> " x 20' 10 <sup>1</sup> / <sub>2</sub> " x 11' 2 <sup>5</sup> / <sub>8</sub> "	\$12,766
DOUBLE GLASS	
6′ 5″ x 12′ 8½″ x 8′ 7½″	\$13,299
8′ 5½″ x 12′ 8½″ x 9′ 55/8″	\$15,291
10' 6" x 12' 8 <sup>1</sup> / <sub>2</sub> " x 10' 4 <sup>1</sup> / <sub>8</sub> "	\$17,130
12' 6 <sup>1</sup> / <sub>2</sub> " x 20' 10 <sup>1</sup> / <sub>2</sub> " x 11' 2 <sup>5</sup> / <sub>8</sub> "	\$26,112

Didn't find what you're looking for? We can build any size - call us!

# Did you know?

- » You can upgrade your greenhouse for high winds?
- » We are the only manufacturer that incorporates weather stripping into its doors and vents?
- » We offer a cedar look aluminum that looks like the real thing?
- » We offer sealed engineered shop drawings for all states and provinces?

# CROSS COUNTRY GREENHOUSES Traditional HomeAttached Polycarbonate



- Virtually unbreakable, twinwall is designed to withstand the heaviest snow loads and highest winds.
- Fivewall polycarbonate is the most energy efficient glazing on the market today that provides enough light transmission for productive growing and is ideal for colder climates, specialty plants or those who wish to reduce overall heating costs.
- Fivewall greenhouses include a custom door insert for added insulation.

#### » SAMPLE GREENHOUSE SIZES

WIDTH x LENGTH x HEIGHT TWINWALL	WHITE, GREEN or BROWN
6′ 5″ x 12′ 8½″ x 8′ 7½″	\$4,742
8′ 5½″ x 12′ 8½″ x 9′ 55/8″	\$5,474
10' 6" x 12' 8 <sup>1</sup> / <sub>2</sub> " x 10' 4 <sup>1</sup> / <sub>8</sub> "	\$6,665
12' 6 <sup>1</sup> / <sub>2</sub> " x 20' 10 <sup>1</sup> / <sub>2</sub> " x 11' 2 <sup>5</sup> / <sub>8</sub> "	\$11,853
FIVEWALL	
6′ 5″ x 12′ 8½″ x 8′ 7½″	\$7,126
8′ 5½″ x 12′ 8½″ x 9′ 55/8″	\$8,201
10′ 6″ x 12′ 8¹/2″ x 10′ 4¹/8″	\$9,403
12' 6 <sup>1</sup> / <sub>2</sub> " x 20' 10 <sup>1</sup> / <sub>2</sub> " x 11' 2 <sup>5</sup> / <sub>8</sub> "	\$15,432

Didn't find what you're looking for? We can build any size - call us!

# Are you tiring of long winters?

Join the greenhouse growing movement and enjoy a controlled growing environment and a nice place to be on a cold, wet day.







### **Exhaust Fan Ventilation Package**

Exhaust fan size is dependent on the size of the greenhouse. The complete exhaust fan ventilation package includes a fan, one or two motorized intake shutters (depending on the fan size) and one greenhouse cooling thermostat.







GREENHOUSE SIZE (area)	FAN EXHAUST VENTILATION PACKAGE	PRICED SEPARATELY
With Metal Shutter Fans and Intakes Painted To Suit The Greenhouse		
UP - 120 sq ft	10" Package: 1 INTAKE (690 CFM)	\$805.00
121 - 200 sq ft	14" Package: 2 INTAKES (2170 CFM)	\$1295.00
201 - 300 sq ft	18" Package: 2 INTAKES (3200 CFM)	\$1320.00



**Caframo Heater -** 110 Volt, 1500 Watt. 3 heat and 2 fan settings. Automatic thermostat maintains temps. Ideal for small greenhouses.

\$85



Modine Gas Heater - Low profile gas heater shipped with custom brackets and glazing cutouts.

HD 30000 BTU: \$1095 HD 60000 BTU: \$1275



Marley Heater - 240 Volt, 4KW fan forced electric heater for larger size greenhouses. Automatic thermostat.

\$295

Separate thermostat recommended: \$80



**Decorative Cresting -** Beautiful ridge adornment for your greenhouse. Cresting available for any length greenhouse.

\$35/linear foot Finials: \$25 each



**Side Vent -** 24" x 24" - Provides added ventilation to any greenhouse.

Single Glass or Twinwall: Manual: \$95 | Auto: \$170 Double Glass or Fivewall: Manual: \$175 | Auto: \$250



#### **Manual Glass Louvres -**

Maximum ventilation. A 24" x 28" aluminium frame with adjustable glass louvre blades. Louvres can easily be installed in any glass greenhouse.

\$235



**Caframo Fan** - Equalize the greenhouse temperature and distribute air evenly throughout. This quiet two speed fan maintains constant air movement.

\$40



**Vent Screens** - Specially designed to work with our vents and automatic openers.

Roof Vent: \$145 Side Vent, Louvre, or Intake Shutter Screen: \$135



**Thermostat** - All weather heating/cooling thermostat, used with exhaust fans, motorized intake shutters or 240 Volt heaters. 110 Volt circuit outlet. Suggested temp setting at 30–32°C (80–90°F).

\$80.00



**Shade Cloth** - Cool the interior of your greenhouse by using a 70% horticulture shade cloth.

6' Wide: \$6ft. 12' Wide: \$10ft. Wire Top Bench: Cedar Bench:

25<sup>1</sup>/<sub>2</sub>" x 48" **\$105.00** 33<sup>1</sup>/<sub>2</sub>" x 48" **\$120.00** 

25<sup>1</sup>/<sub>2</sub>" x 48" **\$85.00** 33<sup>1</sup>/<sub>2</sub>" x 48" **\$95.00** 



Cedar Bench Wiretop



**Cedar Bench** 

